Level5:Structure (All Staff - Jan 2017)

Longhill School

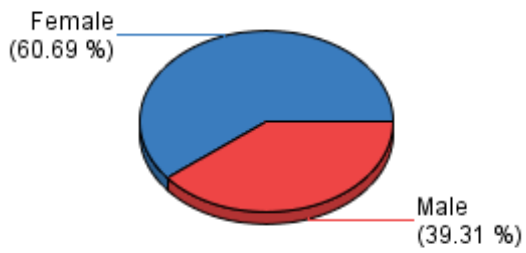

Female	Male
60.69%	39.31%

N.B. Data is collected related to staff who do not identify with the gender assigned at birth, but numbers are too low to report without risking identifying individuals.

Gender

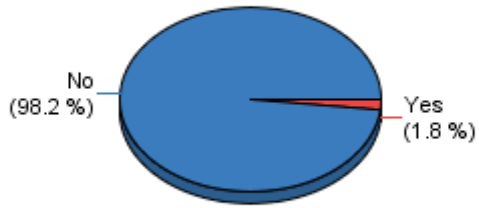

No	Yes
98.2%	1.8%

Not Known
35.84%

Disability

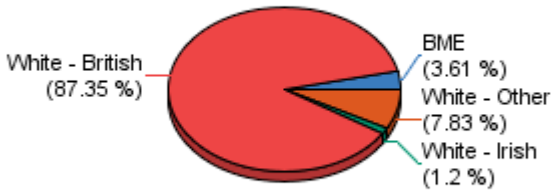

BME	3.61%
White - British	87.35%
White - Irish	1.2%
White - Other	7.83%

Prefer Not To Say	Not Known
1.16%	2.89%

Ethnicity

Heterosexual / Straight	97.11%
LGB	2.89%

Prefer Not To Say	Not Known
2.89%	53.18%

Sexual Orientation

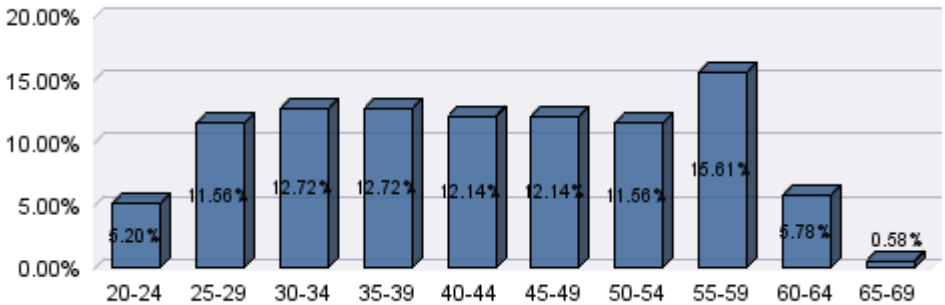

Age Profile

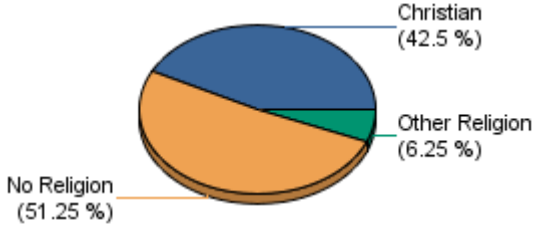

Christian	42.5%
No Religion	51.25%
Other Religion	6.25%

Prefer Not To Say	Not Known
1.73%	52.02%

Religion